BIONIQ ROUND SEMI ADJUSTABLE RECESSED

A35296-

Finishes Reflector base number Color Temperature (Diamond) Options

1. To build a product code in our configurator select the specify button on the base model # product page

2. To build a manual product code on this datasheet choose from the options listed below in blue font and add the suffix to the base model #

GENERAL

Series: Bioniq
Subseries: Bioniq Round Semi Adjustable
Brand: Prolicht
Division: Architectural
Mounting Type: Recessed
Mounting Location: Ceiling
Subcategory: Downlight
PHYSICAL
Shape: Round
Diameter (mm): 139
Diameter (in): $5\frac{1}{2}$
Height (mm): 137
Height (in): 5 ³ / ₈
Ceiling Thickness (mm): 10 / 12.5 / 15
Ceiling Thickness (in): 3/8 or 1/2 or 9/16
Min. Recessing Depth (mm): 150
Min. Recessing Depth (in): 5 $\frac{7}{8}$
Light Distribution: Adjustable / Downlight
Weight (kg): 0.856
Weight (lbs): 1.89
Fixture Finish: SSR / BKV / CWI / CRY / HAB / UFT / ITA / RUA / FTG / MYG , LOD / PUS / FRO / FUP / KIA / POP / BLS / SPG / MEY / GOH / GUM / CHC / COM / ABZ / JAG / OBR / MOS / ROR
Fixture Material: Aluminum Die Cast
Cut-out Measurements: 130mm / 5 1/8"
ELECTRICAL
Lamp Type: LED (Zhaga Standard)
Input Wattage (W): 28.6
Total Output Wattage (W): 26

Total Output Wattage (W). 20	
Dimming: Tri-Mode (Non-Dimming and Phase Dimming and 0-10V Dimming)	g (120Vac only)
Driver Included: No	
Driver Location: Recessed Housing	
Driver Type: Constant Current - Universal	
Driver Class: Class 2	
Housing: See components	
Input Voltage (V): 120 - 277	
Constant Current (MA): 700	

Number of LEDs: 1

Color Temperature (°K): 2700 / 3000 / 3500 / 4000	
Max. Delivered Lumen (lm): 2030 / 2080 / 2185 / 2230	
Nominal Lumen (lm): 3210 / 3290 / 3459 / 3530	
CRI: >90 CRI	
Efficiency (%): 0.631	
Lamp Life (hrs): 50000	

OPTICAL

Reflector°: 20 / 40 / 60

Adjustability: Rotational 355°; Tilt 10°

RATINGS AND CERTIFICATIONS

Certified By: Certified for North American Standards IP rating: IP20

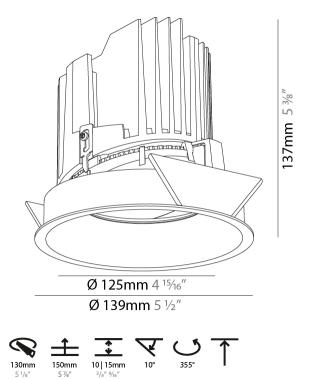
Zaneen Group Inc. © 2024, T 1800-388-3382, F 416-247-9319, www.zaneen.com

Available for International specifications by adding 'INT' at the end of the existing Model #. For assistance on 'custom' specifications, contact zteam@zaneen.com.

In a constant effort to supply the best product, we reserve the right to change specifications or materials without notice. The most recent specification sheets are found at zaneen.com

PROJECT			
TYPE			
SPECIFIER			
QUANTITY			
DATE			

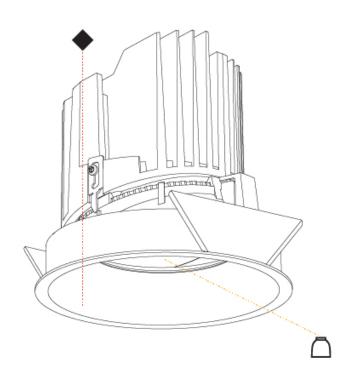




BIONIQ ROUND SEMI ADJUSTABLE RECESSED

SPECIFIER	
QUANTITY	

A35296-



Zaneen Group Inc. © 2024, T 1800-388-3382, F 416-247-9319, www.zaneen.com

Available for International specifications by adding 'INT' at the end of the existing Model #. For assistance on 'custom' specifications, contact zteam@zaneen.com. In a constant effort to supply the best product, we reserve the right to change specifications or materials without notice. The most recent specification sheets are found at zaneen.com Page 2/6

BIONIQ ROUND SEMI ADJUSTABLE RECESSED

A35308-

Finishes Reflector base number Color Temperature (Diamond) Options

1. To build a product code in our configurator select the specify button on the base model # product page

2. To build a manual product code on this datasheet choose from the options listed below in blue font and add the suffix to the base model #

GENERAL

Subseries: Bioniq Round Semi Adjustable Brand: Prolicht Division: Architectural Mounting Type: Recessed Mounting Location: Ceiling Subcategory: Downlight PHYSICAL Shape: Round Diameter (mm): 139 Diameter (in): $5\frac{1}{2}$ Height (in): $5\frac{1}{2}$ Height (in): $5\frac{1}{2}$ Ceiling Thickness (mm): $10 / 12.5 / 15$ Ceiling Thickness (in): $3/8$ or $1/2$ or $9/16$ Min. Recessing Depth (mm): 150 Min. Recessing Depth (in): $5\frac{7}{6}$ Light Distribution: Adjustable / Downlight Weight (kg): 0.856 Weight (lbs): 1.89 Fixture Finish: SSR / BKV / CWI / CRY / HAB / UFT / ITA / RUA / FTG / MYG / LOD / PUS / FRO / FUP / KIA / POP / BLS / SPG / MEY / GOH / GUM / CHC / COM / ABZ / JAG / OBR / MOS / ROR Fixture Material: Aluminum Die Cast Cut-out Measurements: $130mm / 5 1/8$ "	GENERAL
Brand: Prolicht Division: Architectural Mounting Type: Recessed Mounting Location: Ceiling Subcategory: Downlight PHYSICAL Shape: Round Diameter (mm): 139 Diameter (in): $5 \frac{1}{2}$ Height (mm): 137 Height (in): $5 \frac{2}{6}$ Ceiling Thickness (mm): 10 / 12.5 / 15 Ceiling Thickness (mm): 10 / 12.5 / 15 Ceiling Thickness (mm): 10 / 12.5 / 15 Min. Recessing Depth (mm): 150 Min. Recessing Depth (mm): 150 Min. Recessing Depth (in): $5 \frac{7}{6}$ Light Distribution: Adjustable / Downlight Weight (kg): 0.856 Weight (lbs): 1.89 Fixture Finish: SSR / BKV / CWI / CRY / HAB / UFT / ITA / RUA / FTG / MYG / LOD / PUS / FRO / FUP / KIA / POP / BLS / SPG / MEY / GOH / GUM / CHC / COM / ABZ / JAG / OBR / MOS / ROR Fixture Material: Aluminum Die Cast Cut-out Measurements: 130mm / 5 1/8" ELECTRICAL	Series: Bioniq
Division: Architectural Mounting Type: Recessed Mounting Location: Ceiling Subcategory: Downlight PHYSICAL Shape: Round Diameter (mm): 139 Diameter (in): $5\frac{1}{2}$ Height (mm): 137 Height (in): $5\frac{1}{8}$ Ceiling Thickness (mm): 10 / 12.5 / 15 Ceiling Thickness (mm): 10 / 12.5 / 15 Ceiling Thickness (in): 3/8 or 1/2 or 9/16 Min. Recessing Depth (mm): 150 Min. Recessing Depth (in): $5\frac{7}{8}$ Light Distribution: Adjustable / Downlight Weight (kg): 0.856 Weight (lbs): 1.89 Fixture Finish: SSR / BKV / CWI / CRY / HAB / UFT / ITA / RUA / FTG / MYG / LOD / PUS / FRO / FUP / KIA / POP / BLS / SPG / MEY / GOH / GUM / CHC / COM / ABZ / JAG / OBR / MOS / ROR Fixture Material: Aluminum Die Cast Cut-out Measurements: 130mm / 5 1/8" ELECTRICAL	Subseries: Bioniq Round Semi Adjustable
Mounting Type: Recessed Mounting Location: Ceiling Subcategory: Downlight PHYSICAL Shape: Round Diameter (mm): 139 Diameter (in): $5\frac{1}{2}$ Height (mm): 137 Height (in): $5\frac{1}{8}$ Ceiling Thickness (mm): $10 / 12.5 / 15$ Min. Recessing Depth (mm): 150 Min. Recessing Depth (in): $5\frac{7}{8}$ Light Distribution: Adjustable / Downlight Weight (kg): 0.856 Weight (lbs): 1.89 Fixture Finish: SSR / BKV / CWI / CRY / HAB / UFT / ITA / RUA / FTG / MYG / LOD / PUS / FRO / FUP / KIA / POP / BLS / SPG / MEY / GOH / GUM / CHC / COM / ABZ / JAG / OBR / MOS / ROR Fixture	Brand: Prolicht
Mounting Location: Ceiling Subcategory: Downlight PHYSICAL Shape: Round Diameter (mm): 139 Diameter (in): $5\frac{1}{2}$ Height (mm): 137 Height (in): $5\frac{2}{8}$ Ceiling Thickness (mm): 10 / 12.5 / 15 Ceiling Thickness (mm): 10 / 12.5 / 15 Ceiling Thickness (mm): 10 / 12.5 / 15 Ceiling Thickness (in): 3/8 or 1/2 or 9/16 Min. Recessing Depth (mm): 150 Min. Recessing Depth (in): $5\frac{7}{8}$ Light Distribution: Adjustable / Downlight Weight (kg): 0.856 Weight (lbs): 1.89 Fixture Finish: SSR / BKV / CWI / CRY / HAB / UFT / ITA / RUA / FTG / MYG / LOD / PUS / FRO / FUP / KIA / POP / BLS / SPG / MEY / GOH / GUM / CHC / COM / ABZ / JAG / OBR / MOS / ROR Fixture Material: Aluminum Die Cast Cut-out Measurements: 130mm / 5 1/8" ELECTRICAL	Division: Architectural
Subcategory: Downlight PHYSICAL Shape: Round Diameter (mm): 139 Diameter (in): 5 $\frac{1}{2}$ Height (mm): 137 Height (in): 5 $\frac{2}{3}$ Ceiling Thickness (mm): 10 / 12.5 / 15 Ceiling Thicknes (mm): 10	Mounting Type: Recessed
PHYSICAL Shape: Round Diameter (mm): 139 Diameter (in): $5\frac{1}{2}$ Height (mm): 137 Height (in): $5\frac{2}{8}$ Ceiling Thickness (mm): $10 / 12.5 / 15$ Min. Recessing Depth (mm): 150 Min. Recessing Depth (in): $5\frac{7}{8}$ Light Distribution: Adjustable / Downlight Weight (kg): 0.856 Weight (lbs): 1.89 Fixture Finish: SSR / BKV / CWI / CRY / HAB / UFT / ITA / RUA / FTG / MYG / LOD / PUS / FRO / FUP / KIA / POP / BLS / SPG / MEY / GOH / GUM / CHC / COM / ABZ / JAG / OBR / MOS / ROR Fixture Material: Aluminum Die Cast Cut-out Measurements: $130 \text{ mm } 5 1/8^{m}$ ELECTRICAL	Mounting Location: Ceiling
Shape: Round Diameter (mm): 139 Diameter (in): 5 ¹ / ₂ Height (mm): 137 Height (in): 5 ² / ₈ Ceiling Thickness (mm): 10 / 12.5 / 15 Ceiling Thickness (mm): 10 / 12.5 / 15 Ceiling Thickness (in): 3/8 or 1/2 or 9/16 Min. Recessing Depth (mm): 150 Min. Recessing Depth (in): 5 ⁷ / ₈ Light Distribution: Adjustable / Downlight Weight (kg): 0.856 Weight (lbs): 1.89 Fixture Finish: SSR / BKV / CWI / CRY / HAB / UFT / ITA / RUA / FTG / MYG / LOD / PUS / FRO / FUP / KIA / POP / BLS / SPG / MEY / GOH / GUM / CHC / COM / ABZ / JAG / OBR / MOS / ROR Fixture Material: Aluminum Die Cast Cut-out Measurements: 130mm / 5 1/8" ELECTRICAL	Subcategory: Downlight
Diameter (mm): 139 Diameter (in): 5 $\frac{1}{2}$ Height (mm): 137 Height (in): 5 $\frac{3}{8}$ Ceiling Thickness (mm): 10 / 12.5 / 15 Ceiling Thickness (mm): 10 / 12.5 / 15 Ceiling Thickness (in): 3/8 or 1/2 or 9/16 Min. Recessing Depth (mm): 150 Min. Recessing Depth (in): 5 $\frac{7}{8}$ Light Distribution: Adjustable / Downlight Weight (kg): 0.856 Weight (lbs): 1.89 Fixture Finish: SSR / BKV / CWI / CRY / HAB / UFT / ITA / RUA / FTG / MYG / LOD / PUS / FRO / FUP / KIA / POP / BLS / SPG / MEY / GOH / GUM / CHC / COM / ABZ / JAG / OBR / MOS / ROR Fixture Material: Aluminum Die Cast Cut-out Measurements: 130mm / 5 1/8" ELECTRICAL	PHYSICAL
Diameter (in): 5 ½ Height (mm): 137 Height (in): 5 ½ Ceiling Thickness (mm): 10 / 12.5 / 15 Ceiling Thickness (mm): 10 / 12.5 / 15 Ceiling Thickness (in): 3/8 or 1/2 or 9/16 Min. Recessing Depth (mm): 150 Min. Recessing Depth (in): 5 ½ Light Distribution: Adjustable / Downlight Weight (kg): 0.856 Weight (lbs): 1.89 Fixture Finish: SSR / BKV / CWI / CRY / HAB / UFT / ITA / RUA / FTG / MYG / LOD / PUS / FRO / FUP / KIA / POP / BLS / SPG / MEY / GOH / GUM / CHC / COM / ABZ / JAG / OBR / MOS / ROR Fixture Material: Aluminum Die Cast Cut-out Measurements: 130mm / 5 1/8" ELECTRICAL	Shape: Round
Height (mm): 137 Height (im): 5 ⁷ / ₈ Ceiling Thickness (mm): 10 / 12.5 / 15 Ceiling Thickness (in): 3/8 or 1/2 or 9/16 Min. Recessing Depth (mm): 150 Min. Recessing Depth (in): 5 ⁷ / ₈ Light Distribution: Adjustable / Downlight Weight (kg): 0.856 Weight (lbs): 1.89 Fixture Finish: SSR / BKV / CWI / CRY / HAB / UFT / ITA / RUA / FTG / MYG / LOD / PUS / FRO / FUP / KIA / POP / BLS / SPG / MEY / GOH / GUM / CHC / COM / ABZ / JAG / OBR / MOS / ROR Fixture Material: Aluminum Die Cast Cut-out Measurements: 130mm / 5 1/8" ELECTRICAL	Diameter (mm): 139
Height (in): 5 $\frac{3}{8}$ Ceiling Thickness (mm): 10 / 12.5 / 15 Ceiling Thickness (in): 3/8 or 1/2 or 9/16 Min. Recessing Depth (mm): 150 Min. Recessing Depth (in): 5 $\frac{7}{8}$ Light Distribution: Adjustable / Downlight Weight (kg): 0.856 Weight (lbs): 1.89 Fixture Finish: SSR / BKV / CWI / CRY / HAB / UFT / ITA / RUA / FTG / MYG / LOD / PUS / FRO / FUP / KIA / POP / BLS / SPG / MEY / GOH / GUM / CHC / COM / ABZ / JAG / OBR / MOS / ROR Fixture Material: Aluminum Die Cast Cut-out Measurements: 130mm / 5 1/8" ELECTRICAL	Diameter (in): $5\frac{1}{2}$
Ceiling Thickness (mm): 10 / 12.5 / 15 Ceiling Thickness (in): 3/8 or 1/2 or 9/16 Min. Recessing Depth (mm): 150 Min. Recessing Depth (in): 5 $\frac{7}{6}$ Light Distribution: Adjustable / Downlight Weight (kg): 0.856 Weight (lbs): 1.89 Fixture Finish: SSR / BKV / CWI / CRY / HAB / UFT / ITA / RUA / FTG / MYG / LOD / PUS / FRO / FUP / KIA / POP / BLS / SPG / MEY / GOH / GUM / CHC / COM / ABZ / JAG / OBR / MOS / ROR Fixture Material: Aluminum Die Cast Cut-out Measurements: 130mm / 5 1/8" ELECTRICAL	Height (mm): 137
Ceiling Thickness (in): 3/8 or 1/2 or 9/16 Min. Recessing Depth (mm): 150 Min. Recessing Depth (in): 5 $\frac{7}{8}$ Light Distribution: Adjustable / Downlight Weight (kg): 0.856 Weight (lbs): 1.89 Fixture Finish: SSR / BKV / CWI / CRY / HAB / UFT / ITA / RUA / FTG / MYG / LOD / PUS / FRO / FUP / KIA / POP / BLS / SPG / MEY / GOH / GUM / CHC / COM / ABZ / JAG / OBR / MOS / ROR Fixture Material: Aluminum Die Cast Cut-out Measurements: 130mm / 5 1/8" ELECTRICAL	Height (in): 5 ³ / ₈
Min. Recessing Depth (mm): 150 Min. Recessing Depth (in): 5 ⁷ / ₈ Light Distribution: Adjustable / Downlight Weight (kg): 0.856 Weight (lbs): 1.89 Fixture Finish: SSR / BKV / CWI / CRY / HAB / UFT / ITA / RUA / FTG / MYG / LOD / PUS / FRO / FUP / KIA / POP / BLS / SPG / MEY / GOH / GUM / CHC / COM / ABZ / JAG / OBR / MOS / ROR Fixture Material: Aluminum Die Cast Cut-out Measurements: 130mm / 5 1/8" ELECTRICAL	Ceiling Thickness (mm): 10 / 12.5 / 15
Min. Recessing Depth (in): 5 ⁷ / ₈ Light Distribution: Adjustable / Downlight Weight (kg): 0.856 Weight (lbs): 1.89 Fixture Finish: SSR / BKV / CWI / CRY / HAB / UFT / ITA / RUA / FTG / MYG / LOD / PUS / FRO / FUP / KIA / POP / BLS / SPG / MEY / GOH / GUM / CHC / COM / ABZ / JAG / OBR / MOS / ROR Fixture Material: Aluminum Die Cast Cut-out Measurements: 130mm / 5 1/8" ELECTRICAL	Ceiling Thickness (in): 3/8 or 1/2 or 9/16
Light Distribution: Adjustable / Downlight Weight (kg): 0.856 Weight (lbs): 1.89 Fixture Finish: SSR / BKV / CWI / CRY / HAB / UFT / ITA / RUA / FTG / MYG / LOD / PUS / FRO / FUP / KIA / POP / BLS / SPG / MEY / GOH / GUM / CHC / COM / ABZ / JAG / OBR / MOS / ROR Fixture Material: Aluminum Die Cast Cut-out Measurements: 130mm / 5 1/8" ELECTRICAL	Min. Recessing Depth (mm): 150
Weight (kg): 0.856 Weight (lbs): 1.89 Fixture Finish: SSR / BKV / CWI / CRY / HAB / UFT / ITA / RUA / FTG / MYG / LOD / PUS / FRO / FUP / KIA / POP / BLS / SPG / MEY / GOH / GUM / CHC / COM / ABZ / JAG / OBR / MOS / ROR Fixture Material: Aluminum Die Cast Cut-out Measurements: 130mm / 5 1/8" ELECTRICAL	Min. Recessing Depth (in): 5 ⁷ / ₈
Weight (lbs): 1.89 Fixture Finish: SSR / BKV / CWI / CRY / HAB / UFT / ITA / RUA / FTG / MYG / LOD / PUS / FRO / FUP / KIA / POP / BLS / SPG / MEY / GOH / GUM / CHC / COM / ABZ / JAG / OBR / MOS / ROR Fixture Material: Aluminum Die Cast Cut-out Measurements: 130mm / 5 1/8" ELECTRICAL	Light Distribution: Adjustable / Downlight
Fixture Finish: SSR / BKV / CWI / CRY / HAB / UFT / ITA / RUA / FTG / MYG / LOD / PUS / FRO / FUP / KIA / POP / BLS / SPG / MEY / GOH / GUM / CHC / COM / ABZ / JAG / OBR / MOS / ROR Fixture Material: Aluminum Die Cast Cut-out Measurements: 130mm / 5 1/8" ELECTRICAL	Weight (kg): 0.856
LOD / PUS / FRO / FUP / KIA / POP / BLS / SPG / MEY / GOH / GUM / CHC / COM / ABZ / JAG / OBR / MOS / ROR Fixture Material: Aluminum Die Cast Cut-out Measurements: 130mm / 5 1/8" ELECTRICAL	Weight (lbs): 1.89
Cut-out Measurements: 130mm / 5 1/8" ELECTRICAL	
ELECTRICAL	Fixture Material: Aluminum Die Cast
	Cut-out Measurements: 130mm / 5 1/8"
l amp Type: I ED (Zhaga Standard)	ELECTRICAL
	Lamp Type: LED (Zhaga Standard)

Lamp Type: LED (Zhaga Standard)
Input Wattage (W): 28.6
Total Output Wattage (W): 26
Dimming: Tri-Mode (Non-Dimming and Phase Dimming (120Vac only) and 0-10V Dimming)
Driver Included: No
Driver Location: Recessed Housing
Driver Type: Constant Current - Universal
Driver Class: Class 2
Housing: See components
Input Voltage (V): 120 - 277
Constant Current (MA): 700

LED Number of LEDs: 1

Color Temperature (°K): 2700 / 3000 / 350	00 / 4000
Max. Delivered Lumen (lm): 1890 / 1930 /	2028 / 2070
Nominal Lumen (lm): 3210 / 3290 / 3459 /	/ 3530
CRI: >90 CRI	
Efficiency (%): 0.631	
Lamp Life (hrs): 50000	

OPTICAL

Reflector°: 20 / 25 / 40

Adjustability: Rotational 355°; Tilt 10°

RATINGS AND CERTIFICATIONS

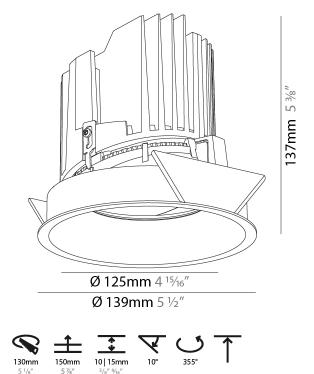
Certified By: Certified for North American Standards IP rating: IP54

Zaneen Group Inc. © 2024, T 1800-388-3382, F 416-247-9319, www.zaneen.com

Available for International specifications by adding 'INT' at the end of the existing Model #. For assistance on 'custom' specifications, contact zteam@zaneen.com. In a constant effort to supply the best product, we reserve the right to change specifications or materials without notice. The most recent specification sheets are found at zaneen.com

PROJECT			
TYPE			
SPECIFIER			
QUANTITY			
DATE			

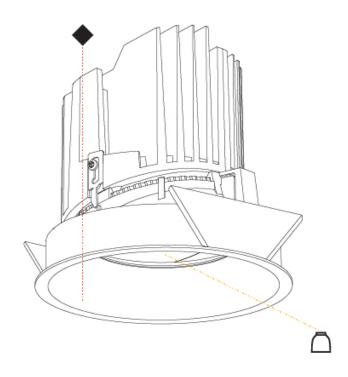




BIONIQ ROUND SEMI ADJUSTABLE	RECESSED
-------------------------------------	----------

A35308-

PROJECT
ТҮРЕ
SPECIFIER
QUANTITY
DATE



Zaneen Group Inc. © 2024, T 1800-388-3382, F 416-247-9319, www.zaneen.com

Available for International specifications by adding 'INT' at the end of the existing Model #. For assistance on 'custom' specifications, contact zteam@zaneen.com. In a constant effort to supply the best product, we reserve the right to change specifications or materials without notice. The most recent specification sheets are found at zaneen.com

А

ZANEEN.

BIONIQ COLOR FINISH CHART

Fixture Finish

PROJECT

PROJECT			
TYPE			
SPECIFIER			
QUANTITY			
DATE			

Sparkling Silver - 01 (SSR)	Black Velvet - 02 (BKV)	Crystal White - 03 (CWI)	Creamy - 04 (CRY)	Hampton Bay - 05 (HAB)	Urban Forest - 07 (UFT)
In the Army - 08 (ITA)	Rusty Angel - 09 (RUA)	Fade to Gray - 12 (FTG)	Mysterious Gray - 13 (MYG)	Lost Dream - 15 (LOD)	Purple Sky - 16 (PUS)
Fresh Oh - 17 (FRO)	Funky P 18 (FUP)	Kissing Aphrodite - 19 (KIA)	Poseidon's Paradise - 20 (POP)	Blue Sky - 21 (BLS)	Spring Green - 22 (SPG)
Mellow Yellow - 23 (MEY)	Golden Heart - 24 (GOH)	Gun Metal - 25 (GUM)	Champagne Cream - 26 (CHC)	Copper Mine - 27 (COM)	Ancient Bronze - 28 (ABZ)
Jazz Gold - 29 (JAG)	Olive Breeze - 30 (OBR)	Moonlight Silver - 31 (MOS)	Rosewood Red - 32 (ROR)		

Digital: Not all screens are calibrated the same, and therefore, colors will appear differently between screens.

Physical: When texture is involved, there will be variations in color, character and tone within a product series and between product families.

Gun Metal: No Gun Metal finish is alike. It combines a mixture of transparent and black color particles which ensures a highly individual effect and no luminaire being identical. Champagne Cream, Copper Mine, Ancient Bronze + Jazz Gold: These finishes have slight fading from specific powder coating production. Each luminaire will slightly vary.

Available for International specifications by adding 'INT' at the end of the existing Model #. For assistance on 'custom' specifications, contact zteam@zaneen.com.

In a constant effort to supply the best product, we reserve the right to change specifications or materials without notice. The most recent specification sheets are found at zaneen.com

ZANEEN

BIONIQ

LEGEND

PROJECT

TYPE

SPECIFIER QUANTITY

DATE

Special LED (upon request) RGB, RGBW, tunable, gold+, meat+, art+, fashion+ Ţ floor-mounted Y pivotable 1 wall and ceiling: recessed and surface mounted 0 warm dim / natural dimming LED rotating Œ illuminate tilted Î ceiling-mounted and wall-mounted rechargeable battery powered Ø Ţ -> wall-mounted color of suspension cable fixture with natural vivid LED (upon request) Y omni-directional light distribution 1 length of suspension cable CRI color rendering index direct light distribution Δ reflector degree selection °K color temperature direct/indirect light distribution s s LM) super spot lumen (luminous flux) \mathbf{Y} Ť LM indirect light distribution lens efficacy (lumens per watt) æ asymmetric light distribution lens pack UGR Unified Glare Rating (UGR) range from 5-40 Ä aura light distribution 0 3 marine grade (AISI 316 stainless steel) shine ring R round wall or ceiling cut-out lacksquareintegrated shine ring with diffuser 1 walk on 5 . square wall or ceiling cut-out Ö free individual colors 01-29 drive on individual colors: 00 (free of charge), 01-25 (extra charge) d Ċ the supplied jig specifies the cutout dimensions DSC Dark Sky Compliance Americans with Disabilities Act (less than 4" off the A Image: A stance (meters) lamp - object luminaire part to be colored (F1)

		supersection of the set of the se	0	wall located between 27°-84° from floor)
recessed depth		luminaire part to be colored (F2)	3	lamp protected against explosion
ceiling thickness in mm		luminaire part to be colored (F3)		blown glass using traditional methods by master glass blower
ceiling thickness selection		luminaire part to be colored (F4)	(ه	acoustic material
dimmable DP (phase), DV (0-10V), DD (dali), DS (step-dim)		luminaire part to be colored (F5)		protection class I, protection insulation
included or excluded LED driver/transformer/ control gear	•	color of 3-circuit adaptor		protection class II, protection insulation
separately switchable	\odot	indirect diffuser	۲	ETL Certified to UL and CSA Standards
sensor	0	direct diffuser	(h) us	UL Certified to UL and CSA Standards
remote control	\odot	ball-proof (upon request)	۹.	CSA Certified to UL and CSA Standards
available upon request	U	accessory	2	Certified for North American Standards
	recessed depth ceiling thickness in mm ceiling thickness selection dimmable DP (phase), DV (0-10V), DD (dali), DS (step-dim) included or excluded LED driver/transformer/ control gear separately switchable sensor	recessed depth ceiling thickness in mm ceiling thickness selection dimmable DP (phase), DV (0-10V), DD (dali), DS (step-dim) included or excluded LED driver/transformer/ control gear separately switchable sensor remote control	recessed depth Iuminaire part to be colored (F2) ceiling thickness in mm Iuminaire part to be colored (F3) ceiling thickness selection Iuminaire part to be colored (F4) dimmable DP (phase), DV (0-10V), DD (dali), DS Iuminaire part to be colored (F5) included or excluded LED driver/transformer/ control gear color of 3-circuit adaptor separately switchable indirect diffuser sensor idirect diffuser remote control image	recessed depth Iuminaire part to be colored (F2) ceiling thickness in mm Iuminaire part to be colored (F3) ceiling thickness selection Iuminaire part to be colored (F4) dimmable DP (phase), DV (0-10V), DD (dali), DS Iuminaire part to be colored (F5) included or excluded LED driver/transformer/ control gear color of 3-circuit adaptor separately switchable indirect diffuser sensor indirect diffuser remote control is ball-proof (upon request)

IP RATING

IP20	protected against ingress of solid bodies greater than 12.5mm (finger)
IP33	protected against ingress of solid bodies greater than 2.5mm protected against sprays of water up to 60 degrees from the vertical (rain)
IP40	protected against ingress of solid bodies greater than 1mm (wire) no protection against the ingress of moisture
IP43	protected against ingress of solid bodies greater than 1mm (wire) protected against sprays of water up to 60 degrees from the vertical (rain)
IP44	protected against ingress of solid bodies greater than 1mm (wire) protected against water splashed from all directions
IP54	protected against limited ingress of dust (wet rooms/covered outdoor areas) protected against water splashed from all directions
IP65	protected against ingress of dust protected against jets of water
IP66	protected against ingress of dust protected against powerful jets of water or heavy seas
IP67	protected against ingress of dust protected against immersion of water between 15cm - 1m for 30 minutes
IP68	protected against ingress of dust protected against immersion of water under pressure for long periods

IK RATING

protected against 0.14 joules impact (equivalent to 0.25kg mass dropped from 56mm above the surface)
protected against 0.2 joules impact (equivalent to 0.25kg mass dropped from 80mm above the surface)
protected against 0.35 joules impact (equivalent to 0.25kg mass dropped from 140mm above the surface)
protected against 0.5 joules impact (equivalent to 0.25kg mass dropped from 200mm above the surface)
protected against 0.7 joules impact (equivalent to 0.25kg mass dropped from 280mm above the surface)
protected against 1 joules impact (equivalent to 0.25kg mass dropped from 400mm above the surface)
protected against 2 joules impact (equivalent to 0.5kg mass dropped from 400mm above the surface)
protected against 5 joules impact (equivalent to 1.7kg mass dropped from 300mm above the surface)
protected against 10 joules impact (equivalent to 5.0kg mass dropped from 200mm above the surface)
protected against 20 joules impact (equivalent to 5.0kg mass dropped from 400mm above the surface)

Available for International specifications by adding 'INT' at the end of the existing Model #. For assistance on 'custom' specifications, contact zteam@zaneen.com.

In a constant effort to supply the best product, we reserve the right to change specifications or materials without notice. The most recent specification sheets are found at zaneen.com